





# Lesson

## l'm your aunt.



Listen and say. (1/5 )



Story

2 Listen and read. 🔎









1 Pupils learn and say the new words, paying special attention to their pronunciation. TB

2 Pupils listen to the dialogue, follow the story and read the sentences. TB

### **3** Read and match. 🥭 🅖



daddy

uncle son

mummy



aunt

## Write and read. 6



mummy	daddy	
_grandma_	grandpa	
sister	brother	
aunt	uncle	
daughter	son	



<sup>3</sup> Pupils read the words and match them with the photos.

<sup>4</sup> Pupils trace over the words and read them aloud.

<sup>5</sup> Pupils play Chinese Whispers. TB

# A happy family









grandparents granddaughter grandson boy

1 Listen and say. 🔎





Listen and read. (1/8 🔎







Look at this family. The boy is Anders and the girl is Linda. Their grandparents are Marit and Henrik.

Anders is a good grandson and Linda is a good granddaughter. They are a happy family.

## 3 Look, circle and read. 👀 🥒 🧶

- 1 Linda is a boy girl.
- 2 Anders is a boy girl.
- 3 Marit and Henrik are parents grandparents.
- 4 The family is sad happy.
- 4 Listen and tick. (1/9)


























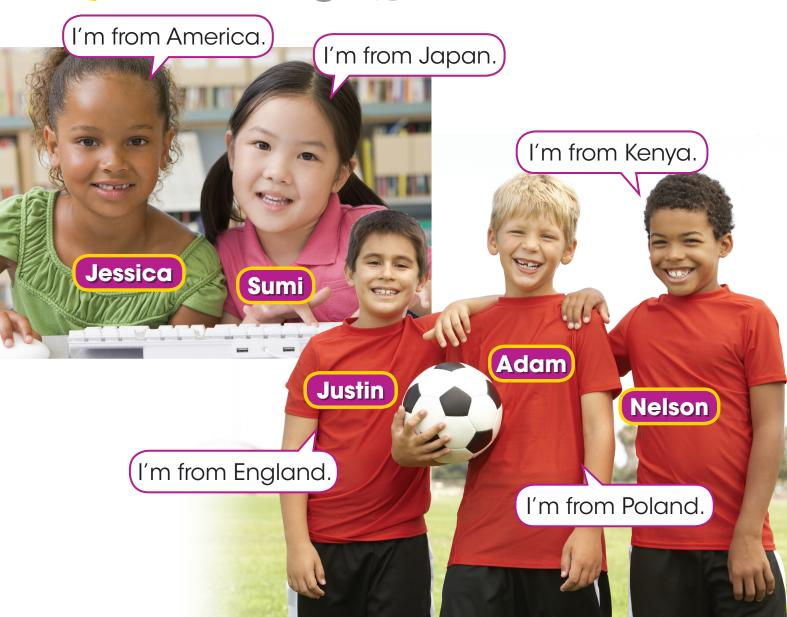
2

<sup>4</sup> Pupils listen to the recording and tick the correct picture. TB

# I'm from England.



- 1 Listen and say. (1/10 🔎
- 2 Listen and read. (1/11 )



## 3 Match and read. 🥒 🧶



1 Justin is from



2 Adam is from



3 Nelson is from



4 Jessica is from



5 Sumi is from



Listen and chant. 1/12





**5** Write, match and colour. 🔥 🥒 🦋





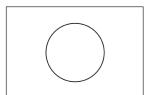
Poland





<u>America</u>






<sup>3</sup> Pupils match the children with their home countries and read the sentences aloud.

<sup>4</sup> Pupils listen to the chant and chant all together. TB

<sup>5</sup> Pupils trace over the names of the countries, match them with the flags and colour the flags.







- 1 Beata and Julia are twin sisters from France.
- 2 Akio and Fumito are cousins from Japan.
- 3 Billy and his family are from America.
- 2 Look and write. 👀 🔥









# Class Project

#### My family

Prepare your family tree. Put pictures of your family members in the tree. You can write the family words below the pictures. Talk about the people in the poster in English.








1 Watch, tick and say. 👀 🥒 🧶



a photo album	a kitchen	a boy
a living room	a dog 🗌 a	bike

Watch, circle and say. 👀 🏉 🥭





- mummy / sister
  - daddy / grandpa
- grandma / aunt 3
- uncle / brother
- sister / aunt
- Watch and say.



<sup>1</sup> Pupils watch the DVD, tick the items they have seen and say the words.

<sup>2</sup> Pupils watch the DVD again, circle the appropriate word and say the words.

<sup>3</sup> Pupils watch the slideshows and repeat the words.

# Review 1







Anna



Masu

3

Carmen

4



Kofi

5

Zadi

**2** Read and match. 🧶 🕖





son uncle grandson daddy grandpa boy

girl granddaughter aunt grandma mummy daughter

Talk.



- 1 Pupils listen and stick the correct sticker under the photos and names of the speakers.
- 2 Pupils read the words and match them accordingly.
- 3 Pupils act out short dialogues. TB



# Family and friends



I already can! (\*\*)







#### 1 I can listen, understand and point. (1/14)

















#### 2 I can say the names. •••















#### 3 I can:

- ask someone their name,
- tell someone my name
- ask someone about their age
- tell someone how old I am

- ask where someone is from
- tell someone where I am from
- talk about my family.



#### 4 I can read.



family

boy

son

parents

England



### 5 I can write.



big family friend 🧐

