LESSON 4 Song / The Sounds of English Student Book p. 33

Objectives

• Listen to and sing a song about farm animals

3

Teach the Song

• Bookwork Show children the

picture on p. 33. Say Look at

about the picture:

the farm. Ask children questions

- Point to a duck, and ask What

is this? Then point to a goat

and ask the question again.

- What color are the ducks?

- What color are the goats?

• Say Let's listen to a song about

the boy in the picture. His name

is Ali Baba. Play the Unit 4 Song:

Ali Baba Has a Big Farm (Audio:

• The first time, play the audio and

have students just listen to the

song and watch while you do the

(brown, green)

(brown, white)

TR 38).

gestures.

• Identify and make the /k/ sound

Song: Ali Baba Has a Big Farm, Adapted from: Ali Babanin Ciftligi, Turkey English adaptation by Joan Kang Shin



Warm Up

- Have children sing the **Hello Song** (Audio: TR 2 / Video: Routine).
- Have children say the full Unit 4 Chant (Audio TR: 37) with you.

Review

- Say Let's play a game! Face the class. Hold a Unit 4 Picture Card above your head so that the children can see it, but you cannot.
- Ask Is it a donkey? If your guess is right, children should say *yes*. If it is wrong, they say *no*, and you guess another animal. Continue to guess the word and have children respond, until you guess the word correctly.
- Repeat this game with the other picture cards.

Song: Ali Baba Has a Big Farm

Ali Baba, he has a big farm. On his farm there are seven cows. 1-2-3-4-5-6-7 cows. Moo! All on Ali Baba's big farm.

> Ali Baba, he has a big farm. On his farm there are seven goats. 1-2-3-4-5-6-7 goats. Baa! All on Ali Baba's big farm.

> Ali Baba, he has a big farm. On his farm there are seven ducks. 1-2-3-4-5-6-7 ducks. Quack! All on Ali Baba's big farm.

> Video Option Present the song using the Video (SC 3). NOTE: For help teaching Ali Baba Has a Big Farm, see Video: SC 6-8.

- Play the song two more times. Each time, have children try to sing the song and follow along with the gestures.
- Play the Transition Song (Audio: TR 3 / Video: Routine).

Lanauaae

- Review: chicken, cow, horse, donkey, duck, goat
- Recycle: door. window. cookie
- **Receptive:** Let's play a game!; Is it [a donkey]?; Look at the farm.; What is this?; What color are the [ducks]?; Let's listen to a song about the boy in the picture. His name is Ali Baba.; Let's listen to a sound.; You make the sound.; That's right.; Do you hear /k/?; Color the pictures with /k/.

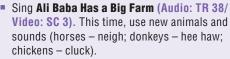
Teach the Sound


- Say *Let's listen to a sound*. Play the /k/ sound (Audio: TR 39).
- Then make the /k/ sound yourself. Make the sound four or five times. Point to your mouth so that children can see the position of your mouth as you make the sound. **NOTE:** You may want to put a small piece of paper in front of your mouth to show how it moves when you make the /k/ sound.
- Point to children and say You make the sound. Make the /k/ sound a few times again, this time having children make the /k/sound with you.
- Then say *Cow*, emphasizing the /k/ sound at the beginning of the word. Have children repeat the word.
- Repeat this activity with the word cat. Have children repeat the word.
- Have children sit at a table. Give each child a copy of Worksheet 2.4.4 and a few crayons.

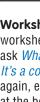
The Sounds of English

The /k/ sound is the first sound in the words *cow*, *cookie*, and *cat*. The sound is also heard in the words *duck* and *chicken*.

Additional **Activities**







Resources

- Video: Routine, Getting crayons *(optional)* Ready SC 6–8, and SC 3
- Audio: TR 2–5, 37–39
- Picture Cards 103–108
- Teacher's Resource **CD-ROM: Worksheet** 2.4.4 (optional)
- Activity Book p. 18

Materials

• Worksheet Show children the worksheet. Point to the cow and ask What is this? Say That's right.

It's a cow. Then say the word again, emphasizing the /k/ sound at the beginning of the word. Have children repeat.

· Point to the door, and ask What is this? Say That's right. It's a *door.* Then say the word again. emphasizing the sound at the beginning of the word. Say *Door*. door. Do vou hear /k/? (no)

- Repeat this activity with the picture of the *window* and the picture of the cookie.
- Say Color the pictures with /k/. Move around the room, checking to make sure children are coloring only the cow and the cookie. While children are working, provide help to children who are having trouble hearing the target sound.



- Sing the Clean Up Song (Audio: TR 4 / Video: Routine) while children help you clean up the materials used in the lesson.
- Sing the Goodbye Song (Audio: TR 5 / Video: Routine). Have children wave goodbye to each other as they sina.

Activity Book p. 18. Teacher notes available on pp. 96-97.

Have a child come to the front. Sing Ali Baba Has a Big Farm (Audio: TR 38/ Video: SC 3), replacing the name "Ali Baba" with the child's name. Have the class sing the song to the child, using the child's name.